


# **Goat Project Record Book**

Cloverbud Name:
Parent(s) Name(s):
Club Name:
Club Leader:
Year of this Record Book:Age (as of Jan. 1st):
Is this your first year doing this project?YesNo
If no, how many years have you done goat projects?
Who owns your 4-H Animal? (check one)
I own my goat
I am borrowing a goat from:
These people helped with my project:
MICHIGAN STATE   Extension



#### **Objectives of a 4-H Cloverbud Goat Project:**

- To gain experience caring for goats
- To learn responsibilities
- To explore goat breeds and feeds
- To participate in group activities within a 4-H Club
- To learn record keeping skills

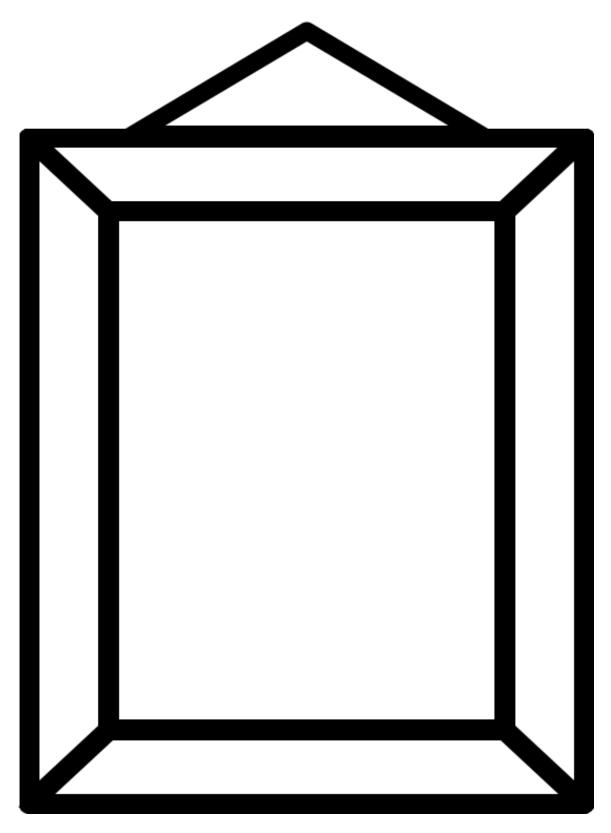
#### Things to Keep in Mind About the Project:

- This project is for the child to explore and discover project areas.
- Cloverbud projects are not to be judged or placed in any 4-H activity.
- Cloverbuds participate in goat showmanship in the Cloverbud class.
- Responsibility of animal ownership should not lie solely with the child but with the parent(s)/guardian(s) as well.
- Safety of the child should be the primary concern during this project.

Record books should be turned in by the September Livestock Council meeting.

Specie Chair Comments:	
Specie Chair Signature:	

## This is a drawing of my goat:



### **My Goat Project**

My goat's name is:	
My goat isyears	_months old
My goat is a (check one)	_doewether
My goat's breed is:	
My goat's color is:	
My goat sounds like:	My goat smells like:
My goat feels like:	My goat acts like:

What I like best about my	
goat project is:	0 0
	P3
What I dislike most about	
my goat project is:	
	SHIP H
	11 20 20 20 20 20 20 20 20 20 20 20 20 20
3 Things I learned about goats	s during my project:
o minigo mountou about gour	o diaming my projecti
Things I like to do with my go	
Things I like to do with my go	at:

## Pictures of Me and My Goat





## **Taking Care of My Goat**

Some things I do to take care of my goat were:	
I keep my goat healthy by:	
This is what my goat's food looks like: (draw, tape a picture, or include a sample of the feed you fed your goat here.)	
Northwest Michigan 4-H Livestock Council	Page 7

#### I'll Tell You More!!!

(Use this space to tell us more about your project. Write, draw, or attach photos of your goat. Are there activities you liked to do with your goat? Is there more information you would like to share? What type of project would you like to do next year?)



Thank you for participating in the 4-H Goat Program this year!






# I Know 4-H!

The 4-H Symbol	The 4 H's
Draw a 4-H Clover!	Can you list the 4 H's of 4-H?
	1
	2
	3
	4
4-H Motto	4-H Slogan
"To make the best "	"Learn by"
4-H Pledge	4-H Colors
111110080	What are the 4-H colors?
I pledge myto	
greater thinking,	
Myto greater	This color represents
loyalty,	springtime and nature's most
Myto larger	common color.
service, and myto	
better living for my club, my	
community, my country, and	This color represents
my world.	innocence and purity.

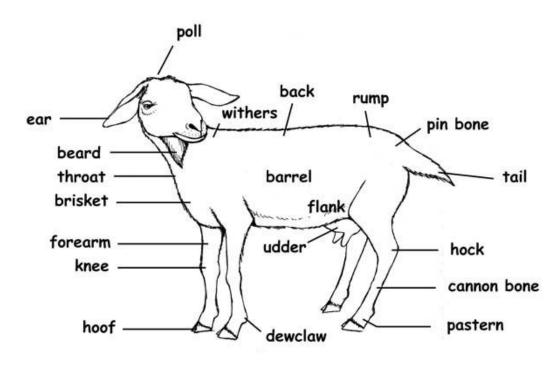




#### **GOAT BODY PARTS**



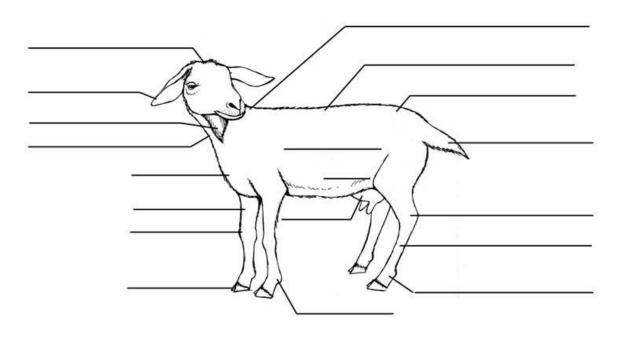
The Goat
Capra aegagrus hircus



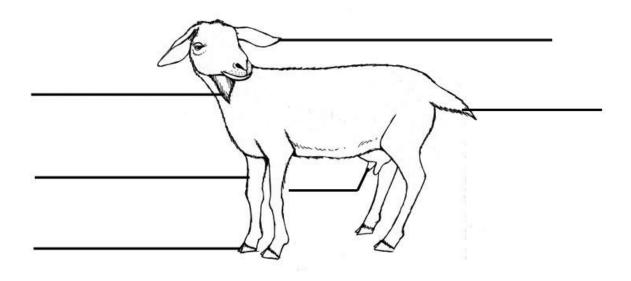
@Sheri Amsel www.exploringnature.org



# Label the Parts of the Goat Capra aegagrus hircus



Sheri Amsel www.exploringnature.org



www.exploringnature.org

@Sheri Amsel



## **Goat Knowledge:**


1.	What is the sex of your goat?
2.	What is the opposite sex of your goat?
3.	What breed is your goat?
4.	Name another breed of goat:
5.	How many stomachs does a goat have?
6.	What is one nutrient in goat feed?
7.	What is the most important nutrient for goats?
8.	Name 3 body parts of a goat:
<u> </u>	What are some uses of goats?

10. What is a baby goat called? \_\_\_\_\_



## Letter 'G' Maze

Help the Goat to reach the Grass by finding a way through the maze!



LetsDoPuzzles.com

